Veracode Summary Report Summary Report As of 22 Dec 2020

Prepared for: Prepared on: Application:

Industry: Business Criticality: Required Analysis: Type(s) of Analysis Conducted: Scope of Static Scan: Blue Cedar Networks December 22, 2020 Compass - iOS

Not Specified BC4 (High) Static Static 5 of 5 Modules Analyzed

Inside This Report

About this Analysis	1
Application Security Assessment	1
Top Risks	2
Scope of Analysis	2
Security Improvement Roadmap	4
Policy Summary	5
Methodology	5

© 2020 Veracode, Inc.

Blue Cedar Networks and Veracode Confidential

65 Network Drive, Burlington, MA 01803



Veracode Summary Report Summary Report for Blue Cedar Networks

Mitigated Veracode Level: VL4

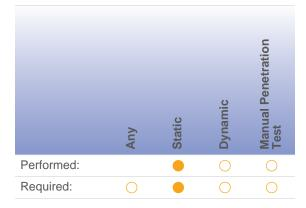
Original Veracode Level: VL3 Rated: Dec 22, 2020

Application:	Compass - iOS		Adjusted/Published Rating: A*/A	
Scans Included i	n Report			
Static Scan		Dynamic Scan	Manual Penetration Test	
4.10.11 22_Dec Score: 99 Completed: 12/2		Not Included in Report	Not Included in Report	

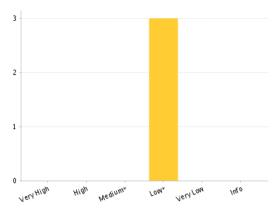
About this Analysis

This report contains a summary of the security flaws identified in the application using manual penetration testing, automated static and/or automated dynamic security analysis techniques. This is useful for understanding the overall security quality of an individual application or for comparisons between applications.

Analyses Performed vs. Required



Security Flaws by Severity



the application.

Top Risks

Top security flaws detected in the application, ordered by score impact, included:

Flaw Category	Severity	Count
Code Quality	Low	3*

Total Flaws detected in application: 3*

Application Business Criticality: BC4 (High)

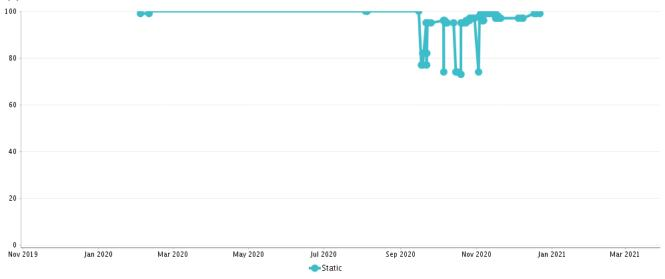
Impacts:Operational Risk (Medium), Financial Loss (Medium)

An application's business criticality is determined by business risk factors such

as: reputation damage, financial loss, operational risk, sensitive information disclosure, personal safety, and legal violations. The Veracode Level and required assessment techniques are selected based on the policy assigned to



Application Trend Data



Scope of Static Scan

The following modules were included in the static scan because the scan submitter selected them as entry points, which are modules that accept external data.

Engine Version: 20201206173220

The following modules were included in the application scan:

Module Name	Compiler	Operating Environment	Engine Version
CompassDevVeracode-4.10.11- 9_created_at_04.10.34.bca	Xcode 11.7	iOS 13.7	2020120414 1559
MAPNextLink.framework.bca	Xcode 11.7	iOS 13.7	2020120414 1559
MAPNextPluginSecurityOpenssl.framework.bca	Xcode 11.7	iOS 13.7	2020120414 1559
MCPCommon.framework.bca	Xcode 11.7	iOS 13.7	2020120414 1559
MCPDynamicViewController.framework.bc	Xcode 11.7	iOS 13.7	2020120414 1559

File Differences Between Scans

The uploaded modules for this scan do not match the modules you uploaded for the previous scan. This disparity can affect the scan results even if Veracode did not find flaws in the files with differences. See appendix for more details.

Security Improvement Roadmap for Compass - iOS 4.10.11 22_Dec_20_080538 - Not Specified

Veracode recommends the following approaches ranging from the most basic to the strong security measures that a vendor can undertake to increase the overall security level of the application.

Required Analysis

Your policy requires periodic Static Scan. Your next analysis must be completed by 3/22/21. Please submit your application for Static Scan by the deadline and remediate the required detected flaws to conform to your assigned policy.

Flaw Severities

Medium severity flaws and above must be fixed for policy compliance.

Longer Timeframe (6 - 12 months)

Certify that software engineers have been trained on application security principles and practices.

© 2020 Veracode, Inc.



Policy Evaluation

Policy Name: Veracode Recommended High

Revision: 1

Policy Status: Pass

Description: Veracode provides default policies to make it easier for organizations to begin measuring their applications against policies. Veracode Recommended Policies are available for customers as an option when they are ready to move beyond the initial bar set by the Veracode Transitional Policies. The policies are based on the Veracode Level definitions.

Rules

Rule type	Requirement	Findings	Status
Minimum Veracode Level	VL4	VL4*	Passed
(VL4) Min Analysis Score	80	99*	Passed
(VL4) Max Severity	Medium	Flaws found: 0*	Passed

* - Reflects violated rules that have mitigated flaws

Scan Requirements

Scan Type	Frequency	Last performed	Status
Static	Quarterly	12/22/20	Passed

Remediation

Flaw Severity	Grace Period	Flaws Exceeding	Status
Very High	0 days	0	Passed
High	0 days	0	Passed
Medium	0 days	0	Passed
Low	0 days	0	Passed
Very Low	0 days	0	Passed
Informational	0 days	0	Passed

Туре	Grace Period	Exceeding	Status
Min Analysis Score	0 days	0	Passed



About Veracode's Methodology

The Veracode platform uses static and dynamic analysis (for web applications) to identify software security flaws in your applications. Using both static and dynamic analysis helps reduce false negatives and detect a broader range of security flaws. Veracode static analysis models the application into an intermediate representation, which is then analyzed for security flaws using a set of automated security tests. Dynamic analysis uses an automated penetration testing technique to detect security flaws at runtime. Once the automated process is complete, a security technician verifies the output to ensure the lowest false positive rates in the industry. The end result is an accurate list of security flaws for the classes of automated scans applied to the application.

Veracode Rating System Using Multiple Analysis Techniques

Higher assurance applications require more comprehensive analysis to accurately score their security quality. Because each analysis technique (automated static, automated dynamic, manual penetration testing or manual review) has differing false negative (FN) rates for different types of security flaws, any single analysis technique or even combination of techniques is bound to produce a certain level of false negatives. Some false negatives are acceptable for lower business critical applications, so a less expensive analysis using only one or two analysis techniques is acceptable. At higher business criticality the FN rate should be close to zero, so multiple analysis techniques are recommended.

Application Security Policies

The Veracode platform allows an organization to define and enforce a uniform application security policy across all applications in its portfolio. The elements of an application security policy include the target Veracode Level for the application; types of flaws that should not be in the application (which may be defined by flaw severity, flaw category, CWE, or a common standard including OWASP, CWE/SANS Top 25, or PCI); minimum Veracode security score; required scan types and frequencies; and grace period within which any policy-relevant flaws should be fixed.

Policy constraints

Policies have three main constraints that can be applied: rules, required scans, and remediation grace periods.

Evaluating applications against a policy

When an application is evaluated against a policy, it can receive one of four assessments:

Not assessed The application has not yet had a scan published

Passed The application has passed all the aspects of the policy, including rules, required scans, and grace period. **Did not pass** The application has not completed all required scans; has not achieved the target Veracode Level; or has one or more policy relevant flaws that have exceeded the grace period to fix.

Conditional pass The application has one or more policy relevant flaws that have not yet exceeded the grace period to fix.

Understand Veracode Levels

The Veracode Level (VL) achieved by an application is determined by type of testing performed on the application, and the severity and types of flaws detected. A minimum security score (defined below) is also required for each level.

There are five Veracode Levels denoted as VL1, VL2, VL3, VL4, and VL5. VL1 is the lowest level and is achieved by demonstrating that security testing, automated static or dynamic, is utilized during the SDLC. VL5 is the highest level and is achieved by performing automated and manual testing and removing all significant flaws. The Veracode Levels VL2, VL3, and VL4 form a continuum of increasing software assurance between VL1 and VL5.

For IT staff operating applications, Veracode Levels can be used to set application security policies. For deployment scenarios of different business criticality, differing VLs should be made requirements. For example, the policy for applications that handle credit card transactions, and therefore have PCI compliance requirements, should be VL5. A medium business criticality internal application could have a policy requiring VL3.

Software developers can decide which VL they want to achieve based on the requirements of their customers. Developers of software that is mission critical to most of their customers will want to achieve VL5. Developers of general purpose business software may want

to achieve VL3 or VL4. Once the software has achieved a Veracode Level it can be communicated to customers through a Veracode Report or through the Veracode Directory on the Veracode web site.

Criteria for achieving Veracode Levels

The following table defines the details to achieve each Veracode Level. The criteria for all columns: Flaw Severities Not Allowed, Flaw Categories not Allowed, Testing Required, and Minimum Score.

*Dynamic is only an option for web applications.

Veracode Level	Flaw Severities Not Allowed	Testing Required*	Minimum Score
VL5	V.High, High, Medium	Static AND Manual	90
VL4	V.High, High, Medium	Static	80
VL3	V.High, High	Static	70
VL2	V.High	Static OR Dynamic OR Manual	60
VL1		Static OR Dynamic OR Manual	

When multiple testing techniques are used it is likely that not all testing will be performed on the exact same build. If that is the case the latest test results from a particular technique will be used to calculate the current Veracode Level. After 6 months test results will be deemed out of date and will no longer be used to calculate the current Veracode Level.

Business Criticality

The foundation of the Veracode rating system is the concept that more critical applications require higher security quality scores to be acceptable risks. Less business critical applications can tolerate lower security quality. The business criticality is dictated by the typical deployed environment and the value of data used by the application. Factors that determine business criticality are: reputation damage, financial loss, operational risk, sensitive information disclosure, personal safety, and legal violations.

US. Govt. OMB Memorandum M-04-04; NIST FIPS Pub. 199

Business Criticality Description

Very High	Mission critical for business/safety of life and limb on the line
High	Exploitation causes serious brand damage and financial loss with long term business impact
Medium	Applications connected to the internet that process financial or private customer information
Low	Typically internal applications with non-critical business impact
Very Low	Applications with no material business impact

Business Criticality Definitions

Very High (BC5) This is typically an application where the safety of life or limb is dependent on the system; it is mission critical the application maintain 100% availability for the long term viability of the project or business. Examples are control software for industrial, transportation or medical equipment or critical business systems such as financial trading systems.
High (BC4) This is typically an important multi-user business application reachable from the internet and is critical that the application maintain high availability to accomplish its mission. Exploitation of high criticality applications cause serious brand damage and business/financial loss and could lead to long term business impact.

Medium (BC3) This is typically a multi-user application connected to the internet or any system that processes financial or private customer information. Exploitation of medium criticality applications typically result in material business impact resulting

Blue Cedar Networks and Veracode Confidential

© 2020 Veracode, Inc.



in some financial loss, brand damage or business liability. An example is a financial services company's internal 401K management system.

Low (BC2) This is typically an internal only application that requires low levels of application security such as authentication to protect access to non-critical business information and prevent IT disruptions. Exploitation of low criticality applications may lead to minor levels of inconvenience, distress or IT disruption. An example internal system is a conference room reservation or business card order system.

Very Low (BC1) Applications that have no material business impact should its confidentiality, data integrity and availability be affected. Code security analysis is not required for applications at this business criticality, and security spending should be directed to other higher criticality applications.

Scoring Methodology

The Veracode scoring system, Security Quality Score, is built on the foundation of two industry standards, the Common Weakness Enumeration (CWE) and Common Vulnerability Scoring System (CVSS). CWE provides the dictionary of security flaws and CVSS provides the foundation for computing severity, based on the potential Confidentiality, Integrity and Availability impact of a flaw if exploited.

The Security Quality Score is a single score from 0 to 100, where 0 is the most insecure application and 100 is an application with no detectable security flaws. The score calculation includes non-linear factors so that, for instance, a single Severity 5 flaw is weighted more heavily than five Severity 1 flaws, and so that each additional flaw at a given severity contributes progressively less to the score.

Veracode assigns a severity level to each flaw type based on three foundational application security requirements — Confidentiality, Integrity and Availability. Each of the severity levels reflects the potential business impact if a security breach occurs across one or more of these security dimensions.

Confidentiality Impact

According to CVSS, this metric measures the impact on confidentiality if a exploit should occur using the vulnerability on the target system. At the weakness level, the scope of the Confidentiality in this model is within an application and is measured at three levels of impact -None, Partial and Complete.

Integrity Impact

This metric measures the potential impact on integrity of the application being analyzed. Integrity refers to the trustworthiness and guaranteed veracity of information within the application. Integrity measures are meant to protect data from unauthorized modification. When the integrity of a system is sound, it is fully proof from unauthorized modification of its contents.

Availability Impact

This metric measures the potential impact on availability if a successful exploit of the vulnerability is carried out on a target application. Availability refers to the accessibility of information resources. Almost exclusive to this domain are denial-of-service vulnerabilities. Attacks that compromise authentication and authorization for application access, application memory, and administrative privileges are examples of impact on the availability of an application.

Security Quality Score Calculation

The overall Security Quality Score is computed by aggregating impact levels of all weaknesses within an application and representing the score on a 100 point scale. This score does not predict vulnerability potential as much as it enumerates the security weaknesses and their impact levels within the application code.

The Raw Score formula puts weights on each flaw based on its impact level. These weights are exponential and determined by empirical analysis by Veracode's application security experts with validation from industry experts. The score is normalized to a scale of 0 to 100, where a score of 100 is an application with 0 detected flaws using the analysis technique for the application's business criticality.

Understand Severity, Exploitability, and Remediation Effort

Severity and exploitability are two different measures of the seriousness of a flaw. Severity is defined in terms of the potential impact to confidentiality, integrity, and availability of the application as defined in the CVSS, and exploitability is defined in terms of the likelihood

or ease with which a flaw can be exploited. A high severity flaw with a high likelihood of being exploited by an attacker is potentially more dangerous than a high severity flaw with a low likelihood of being exploited.

Remediation effort, also called Complexity of Fix, is a measure of the likely effort required to fix a flaw. Together with severity, the remediation effort is used to give Fix First guidance to the developer.

Veracode Flaw Severities

Veracode flaw severities are defined as follows:

Severity	Description
Very High	The offending line or lines of code is a very serious weakness and is an easy target for an attacker. The code should be modified immediately to avoid potential attacks.
High	The offending line or lines of code have significant weakness, and the code should be modified immediately to avoid potential attacks.
Medium	A weakness of average severity. These should be fixed in high assurance software. A fix for this weakness should be considered after fixing the very high and high for medium assurance software.
Low	This is a low priority weakness that will have a small impact on the security of the software. Fixing should be consideration for high assurance software. Medium and low assurance software can ignore these flaws.
Very Low	Minor problems that some high assurance software may want to be aware of. These flaws can be safely ignored in medium and low assurance software.
Informational	Issues that have no impact on the security quality of the application but which may be of interest to the reviewer.

Informational findings

Informational severity findings are items observed in the analysis of the application that have no impact on the security quality of the application but may be interesting to the reviewer for other reasons. These findings may include code quality issues, API usage, and other factors.

Informational severity findings have no impact on the security quality score of the application and are not included in the summary tables of flaws for the application.

Exploitability

Each flaw instance in a static scan may receive an exploitability rating. The rating is an indication of the intrinsic likelihood that the flaw may be exploited by an attacker. Veracode recommends that the exploitability rating be used to prioritize flaw remediation within a particular group of flaws with the same severity and difficulty of fix classification.

The possible exploitability ratings include:

Exploitability	Description
V. Unlikely	Very unlikely to be exploited
Unlikely	Unlikely to be exploited

Exploitability	Description
Neutral	Neither likely nor unlikely to be exploited.
Likely	Likely to be exploited
V. Likely	Very likely to be exploited

Note: All reported flaws found via dynamic scans are assumed to be exploitable, because the dynamic scan actually executes the attack in question and verifies that it is valid.

Effort/Complexity of Fix

Each flaw instance receives an effort/complexity of fix rating based on the classification of the flaw. The effort/complexity of fix rating is given on a scale of 1 to 5, as follows:

Effort/Complexity of Fix	Description
5	Complex design error. Requires significant redesign.
4	Simple design error. Requires redesign and up to 5 days to fix.
3	Complex implementation error. Fix is approx. 51-500 lines of code. Up to 5 days to fix.
2	Implementation error. Fix is approx. 6-50 lines of code. 1 day to fix.
1	Trivial implementation error. Fix is up to 5 lines of code. One hour or less to fix.

Flaw Types by Severity Level

The flaw types by severity level table provides a summary of flaws found in the application by Severity and Category. The table puts the Security Quality Score into context by showing the specific breakout of flaws by severity, used to compute the score as described above. If multiple analysis techniques are used, the table includes a breakout of all flaws by category and severity for each analysis type performed.

Flaws by Severity

The flaws by severity chart shows the distribution of flaws by severity. An application can get a mediocre security rating by having a few high risk flaws or many medium risk flaws.

Flaws in Common Modules

The flaws in common modules listing shows a summary of flaws in shared dependency modules in this application. A shared dependency is a dependency that is used by more than one analyzed module. Each module is listed with the number of executables that consume it as a dependency and a summary of the impact on the application's security score of the flaws found in the dependency.

The score impact represents the amount that the application score would increase if all the flaws in the shared dependency module were fixed. This information can be used to focus remediation efforts on common modules with a higher impact on the application security score.

Only common modules that were uploaded with debug information are included in the Flaws in Common Modules listing.



Action Items

The Action Items section of the report provides guidance on the steps required to bring the application to a state where it passes its assigned policy. These steps may include fixing or mitigating flaws or performing additional scans. The section also includes best practice recommendations to improve the security quality of the application.

Common Weakness Enumeration (CWE)

The Common Weakness Enumeration (CWE) is an industry standard classification of types of software weaknesses, or flaws, that can lead to security problems. CWE is widely used to provide a standard taxonomy of software errors. Every flaw in a Veracode report is classified according to a standard CWE identifier.

More guidance and background about the CWE is available at http://cwe.mitre.org/data/index.html.

About Manual Assessments

The Veracode platform can include the results from a manual assessment (usually a penetration test or code review) as part of a report. These results differ from the results of automated scans in several important ways, including objectives, attack vectors, and common attack patterns.

A manual penetration assessment is conducted to observe the application code in a run-time environment and to simulate real-world attack scenarios. Manual testing is able to identify design flaws, evaluate environmental conditions, compound multiple lower risk flaws into higher risk vulnerabilities, and determine if identified flaws affect the confidentiality, integrity, or availability of the application.

Objectives

The stated objectives of a manual penetration assessment are:

- Perform testing, using proprietary and/or public tools, to determine whether it is possible for an attacker to:
- Circumvent authentication and authorization mechanisms
- Escalate application user privileges
- Hijack accounts belonging to other users
- · Violate access controls placed by the site administrator
- Alter data or data presentation
- Corrupt application and data integrity, functionality and performance
- Circumvent application business logic
- Circumvent application session management
- Break or analyze use of cryptography within user accessible components
- Determine possible extent access or impact to the system by attempting to exploit vulnerabilities
- Score vulnerabilities using the Common Vulnerability Scoring System (CVSS)
- Provide tactical recommendations to address security issues of immediate consequence

Provide strategic recommendations to enhance security by leveraging industry best practices

Attack vectors

In order to achieve the stated objectives, the following tests are performed as part of the manual penetration assessment, when applicable to the platforms and technologies in use:

- Cross Site Scripting (XSS)
- SQL Injection
- Command Injection
- Cross Site Request Forgery (CSRF)
- Authentication/Authorization Bypass
- · Session Management testing, e.g. token analysis, session expiration, and logout effectiveness
- · Account Management testing, e.g. password strength, password reset, account lockout, etc.
- Directory Traversal
- Response Splitting
- Stack/Heap Overflows
- Format String Attacks

- Cookie Analysis
- Server Side Includes Injection
- Remote File Inclusion
- LDAP Injection
- XPATH Injection
- Internationalization attacks
- Denial of Service testing at the application layer only
- AJAX Endpoint Analysis
- Web Services Endpoint Analysis
- HTTP Method Analysis
- SSL Certificate and Cipher Strength Analysis
- Forced Browsing

CAPEC Attack Pattern Classification

The following attack pattern classifications are used to group similar application flaws discovered during manual penetration testing. Attack patterns describe the general methods employed to access and exploit the specific weaknesses that exist within an application. CAPEC (Common Attack Pattern Enumeration and Classification) is an effort led by Cigital, Inc. and is sponsored by the United States Department of Homeland Security's National Cyber Security Division.

Abuse of Functionality

Exploitation of business logic errors or misappropriation of programmatic resources. Application functions are developed to specifications with particular intentions, and these types of attacks serve to undermine those intentions.

Examples:

- Exploiting password recovery mechanisms
- Accessing unpublished or test APIs
- Cache poisoning

Spoofing

Impersonation of entities or trusted resources. A successful attack will present itself to a verifying entity with an acceptable level of authenticity.

Examples:

- Man in the middle attacks
- Checksum spoofing
- Phishing attacks

Probabilistic Techniques

Using predictive capabilities or exhaustive search techniques in order to derive or manipulate sensitive information. Attacks capitalize on the availability of computing resources or the lack of entropy within targeted components.

Examples:

- Password brute forcing
- Cryptanalysis
- Manipulation of authentication tokens

Exploitation of Authentication

Circumventing authentication requirements to access protected resources. Design or implementation flaws may allow authentication checks to be ignored, delegated, or bypassed.

Examples:

- Cross-site request forgery
- Reuse of session identifiers
- Flawed authentication protocol

© 2020 Veracode, Inc.



Resource Depletion

Affecting the availability of application components or resources through symmetric or asymmetric consumption. Unrestricted access to computationally expensive functions or implementation flaws that affect the stability of the application can be targeted by an attacker in order to cause denial of service conditions.

Examples:

- Flooding attacks
- Unlimited file upload size
- Memory leaks

Exploitation of Privilege/Trust

Undermining the application's trust model in order to gain access to protected resources or gain additional levels of access as defined by the application. Applications that implicitly extend trust to resources or entities outside of their direct control are susceptible to attack.

Examples:

- Insufficient access control lists
- Circumvention of client side protections
- Manipulation of role identification information

Injection

Inserting unexpected inputs to manipulate control flow or alter normal business processing. Applications must contain sufficient data validation checks in order to sanitize tainted data and prevent malicious, external control over internal processing.

Examples:

- SQL Injection
- Cross-site scripting
- XML Injection

Data Structure Attacks

Supplying unexpected or excessive data that results in more data being written to a buffer than it is capable of holding. Successful attacks of this class can result in arbitrary command execution or denial of service conditions.

Examples:

- Buffer overflow
- Integer overflow
- Format string overflow

Data Leakage Attacks

Recovering information exposed by the application that may itself be confidential or may be useful to an attacker in discovering or exploiting other weaknesses. A successful attack may be conducted passive observation or active interception methods. This attack pattern often manifests itself in the form of applications that expose sensitive information within error messages.

Examples:

- Sniffing clear-text communication protocols
- Stack traces returned to end users
- Sensitive information in HTML comments

Resource Manipulation

Manipulating application dependencies or accessed resources in order to undermine security controls and gain unauthorized access to protected resources. Applications may use tainted data when constructing paths to local resources or when constructing processing environments.

© 2020 Veracode, Inc.

Examples:

- Carriage Return Line Feed log file injection
- File retrieval via path manipulation
- User specification of configuration files

Time and State Attacks

Undermining state condition assumptions made by the application or capitalizing on time delays between security checks and performed operations. An application that does not enforce a required processing sequence or does not handle concurrency adequately will be susceptible to these attack patterns.

Examples:

- Bypassing intermediate form processing steps
- Time-of-check and time-of-use race conditions
- Deadlock triggering to cause a denial of service

Terms of Use

Use and distribution of this report are governed by the agreement between Veracode and its customer. In particular, this report and the results in the report cannot be used publicly in connection with Veracode's name without written permission.

© 2020 Veracode, Inc.



Appendix A: Approved Mitigated Flaws (by Blue Cedar Networks)

NOTE: Except in circumstances where the Customer has purchased Veracode's Mitigation Proposal Review Solution, Veracode does not review the mitigation strategy described below and is not responsible for its contents or the accuracy of any statements provided.

Medium (7 flaws)

Fix Required by Policy: V Flaw

Flaw no longer impacts results. Flaw continues to impact results.

Cryptographic Issues(7 flaws)

Associated Flaws by CWE ID:

Cleartext Storage of Sensitive Information (CWE ID 312)(2 flaws)

Instances found via Static Scan

Flaw Id	Module	Exploitability	Mitigation Comment
6	MCPDynamicViewCon	Neutral	Potential False Positive (Blue Cedar Networks): This is to
	troller.framework.bca		configure the height and width of the "password"
			UITextView's constraints, based on customer UI
			requirements. No sensitive information is being stored here.
			Approve Mitigation (Blue Cedar Networks):After looking at
			the code in question, approving these as false positives. No
			sensitive data is being stored in this manner. The values are
			both floats to set the height and width of a text field
5	MCPDynamicViewCon troller.framework.bca		Potential False Positive (Blue Cedar Networks): This is to
			configure the height and width of the "password"
			UITextView's constraints, based on customer UI
			requirements. No sensitive information is being stored here.
			Approve Mitigation (Blue Cedar Networks):After looking at
			the code in question, approving these as false positives. No
			sensitive data is being stored in this manner. The values are
			both floats to set the height and width of a text field

Inadequate Encryption Strength (CWE ID 326)(5 flaws)

Instances found via Static Scan

Flaw Id	Module	Exploitability	Mitigation Comment
139	139 MAPNextLink.framewo rk.bca	Neutral	Mitigate by Design (Blue Cedar Networks): This
			implementation of DES_ecb is being used by the latest
			version of cURL, to support NTLM protocol, which is a
			requirement.
			Approve Mitigation (Blue Cedar Networks): The solution
			requires NTLM as part of the design and requirements.

	Flaw Id	Module	Exploitability	Mitigation Comment
	147	MAPNextLink.framewo rk.bca	Neutral	Mitigate by Design (Blue Cedar Networks):This implementation of DES_ecb is being used by the latest version of cURL, to support NTLM protocol, which is a requirement. Approve Mitigation (Blue Cedar Networks):The solution requires NTLM as part of the design and requirements.
0	140	MAPNextLink.framewo rk.bca	Neutral	Mitigate by Design (Blue Cedar Networks): Thisimplementation of DES_ecb is being used by the latestversion of cURL, to support NTLM protocol, which is arequirement.Approve Mitigation (Blue Cedar Networks): The solutionrequires NTLM as part of the design and requirements.
?	137	MAPNextLink.framewo rk.bca	Neutral	Mitigate by Design (Blue Cedar Networks):Thisimplementation of DES_ecb is being used by the latestversion of cURL, to support NTLM protocol, which is arequirement.Approve Mitigation (Blue Cedar Networks):The solutionrequires NTLM as part of the design and requirements.
?	138	MAPNextLink.framewo rk.bca	Neutral	Mitigate by Design (Blue Cedar Networks):This implementation of DES_ecb is being used by the latest version of cURL, to support NTLM protocol, which is a requirement. Approve Mitigation (Blue Cedar Networks):The solution requires NTLM as part of the design and requirements.

Low (27 flaws)

-

Error Handling(4 flaws)

Associated Flaws by CWE ID:

Unchecked Return Value (CWE ID 252)(4 flaws)

Instances found via Static Scan

Flaw Id	Module	Exploitability	Mitigation Comment
157	MAPNextLink.framewo	Likely	Potential False Positive (Blue Cedar Networks): The two
	rk.bca		functions in question are being checked for valid return
			values, the error cases are being handled properly.
			Potential False Positive (Blue Cedar Networks):After
			including the appropriate checks for the functions, the scan
			still points them as unchecked. This likely indicates a false

Flaw I	d Module	Exploitability	Mitigation Comment
			positive from the Static Scan mechanism.
			Potential False Positive (Blue Cedar Networks):After
			including the appropriate checks for the functions, the scan
			still points them as unchecked. This likely indicates a false
			positive from the Static Scan mechanism.
			Approve Mitigation (Blue Cedar Networks):After reviewing
			the source these are in fact false positives.
194	MAPNextLink.framewo rk.bca	Unlikely	Potential False Positive (Blue Cedar Networks):After
	IN.DCd		including the appropriate checks for the functions, the scan
			still points them as unchecked. This likely indicates a false
			positive from the Static Scan mechanism.
			Potential False Positive (Blue Cedar Networks):After
			including the appropriate checks for the functions, the scan
			still points them as unchecked. This likely indicates a false
			positive from the Static Scan mechanism.
			Approve Mitigation (Blue Cedar Networks):After reviewing
			the source these are in fact false positives.
20	MAPNextLink.framewo rk.bca	Unlikely	Potential False Positive (Blue Cedar Networks):After
			including the appropriate checks for the functions, the scan
			still points them as unchecked. This likely indicates a false
			positive from the Static Scan mechanism.
			Approve Mitigation (Blue Cedar Networks):After reviewing
400		Lindicality	the source these are in fact false positives.
192	MAPNextLink.framewo rk.bca	Unlikely	Potential False Positive (Blue Cedar Networks):After
			including the appropriate checks for the functions, the scan still points them as unchecked. This likely indicates a false
			positive from the Static Scan mechanism.
			Potential False Positive (Blue Cedar Networks):After
			including the appropriate checks for the functions, the scan
			still points them as unchecked. This likely indicates a false
			positive from the Static Scan mechanism.
			Approve Mitigation (Blue Cedar Networks):After reviewing
			the source these are in fact false positives.

Code Quality(23 flaws)

Associated Flaws by CWE ID:

Use After Free (CWE ID 416)(23 flaws)

Instances found via Static Scan

Flaw Id	Module	Exploitability	Mitigation Comment
128	MAPNextLink.framewo rk.bca	Unlikely	Potential False Positive (Blue Cedar Networks):Probably the scan is confusing the unique_freed with a release of the pointer and marking this as a vulnerability, but what the code is really doing is: free the pointer after the first (and only) usage. Which is the expected safe way to work in this case. Approve Mitigation (Blue Cedar Networks):After reviewing the source, this does in fact appear to be an error with the scanner, not the code.
135	MAPNextLink.framewo rk.bca	Unlikely	Potential False Positive (Blue Cedar Networks):Probably the scan is confusing the unique_freed with a release of the pointer and marking this as a vulnerability, but what the code is really doing is: free the pointer after the first (and only) usage. Which is the expected safe way to work in this case. Approve Mitigation (Blue Cedar Networks):After reviewing the source, this does in fact appear to be an error with the scanner, not the code.
124	MAPNextLink.framewo rk.bca	Unlikely	Potential False Positive (Blue Cedar Networks): Probably the scan is confusing the unique_freed with a release of the pointer and marking this as a vulnerability, but what the code is really doing is: free the pointer after the first (and only) usage. Which is the expected safe way to work in this case. Approve Mitigation (Blue Cedar Networks): After reviewing the source, this does in fact appear to be an error with the scanner, not the code.
120	MAPNextLink.framewo rk.bca	Unlikely	Potential False Positive (Blue Cedar Networks):Probably the scan is confusing the unique_freed with a release of the pointer and marking this as a vulnerability, but what the code is really doing is: free the pointer after the first (and only) usage. Which is the expected safe way to work in this case. Approve Mitigation (Blue Cedar Networks):After reviewing the source, this does in fact appear to be an error with the scanner, not the code.
151	MAPNextLink.framewo rk.bca	Unlikely	Potential False Positive (Blue Cedar Networks):Probably the scan is confusing the unique_freed with a release of the pointer and marking this as a vulnerability, but what the code is really doing is: free the pointer after the first (and only) usage. Which is the expected safe way to work in this case.

Flaw Id	Module	Exploitability	Mitigation Comment
			Approve Mitigation (Blue Cedar Networks):After reviewing
			the source, this does in fact appear to be an error with the
			scanner, not the code.
123	MAPNextLink.framewo rk.bca	Unlikely	Potential False Positive (Blue Cedar Networks): Probably the
	IN.BOU		scan is confusing the unique_freed with a release of the
			pointer and marking this as a vulnerability, but what the code
			is really doing is: free the pointer after the first (and only)
			usage. Which is the expected safe way to work in this case.
			Approve Mitigation (Blue Cedar Networks):After reviewing
			the source, this does in fact appear to be an error with the
			scanner, not the code.
146	MAPNextLink.framewo rk.bca	Unlikely	Potential False Positive (Blue Cedar Networks):Probably the
			scan is confusing the unique_freed with a release of the
			pointer and marking this as a vulnerability, but what the code
			is really doing is: free the pointer after the first (and only) usage. Which is the expected safe way to work in this case.
			Approve Mitigation (Blue Cedar Networks):After reviewing
			the source, this does in fact appear to be an error with the
			scanner, not the code.
136	MAPNextLink.framewo	Unlikely	Potential False Positive (Blue Cedar Networks):Probably the
	rk.bca	Unintery	scan is confusing the unique_freed with a release of the
			pointer and marking this as a vulnerability, but what the code
			is really doing is: free the pointer after the first (and only)
			usage. Which is the expected safe way to work in this case.
			Approve Mitigation (Blue Cedar Networks):After reviewing
			the source, this does in fact appear to be an error with the
			scanner, not the code.
144	MAPNextLink.framewo	Unlikely	Potential False Positive (Blue Cedar Networks): Probably the
	rk.bca		scan is confusing the unique_freed with a release of the
			pointer and marking this as a vulnerability, but what the code
			is really doing is: free the pointer after the first (and only)
			usage. Which is the expected safe way to work in this case.
			Approve Mitigation (Blue Cedar Networks):After reviewing
			the source, this does in fact appear to be an error with the
			scanner, not the code.
143	MAPNextLink.framewo rk.bca	Unlikely	Potential False Positive (Blue Cedar Networks):Probably the
			scan is confusing the unique_freed with a release of the
			pointer and marking this as a vulnerability, but what the code
			is really doing is: free the pointer after the first (and only)
			usage. Which is the expected safe way to work in this case.

Flaw Id	Module	Exploitability	Mitigation Comment
			Approve Mitigation (Blue Cedar Networks):After reviewing
			the source, this does in fact appear to be an error with the
			scanner, not the code.
150	MAPNextLink.framewo rk.bca	Unlikely	Potential False Positive (Blue Cedar Networks): Probably th
	TK.DCa		scan is confusing the unique_freed with a release of the
			pointer and marking this as a vulnerability, but what the coo
			is really doing is: free the pointer after the first (and only)
			usage. Which is the expected safe way to work in this case
			Approve Mitigation (Blue Cedar Networks):After reviewing
			the source, this does in fact appear to be an error with the
			scanner, not the code.
149	MAPNextLink.framewo	Unlikely	Potential False Positive (Blue Cedar Networks): Probably th
	rk.bca		scan is confusing the unique_freed with a release of the
			pointer and marking this as a vulnerability, but what the co
			is really doing is: free the pointer after the first (and only)
			usage. Which is the expected safe way to work in this case
			Approve Mitigation (Blue Cedar Networks):After reviewing
			the source, this does in fact appear to be an error with the
			scanner, not the code.
132	MAPNextLink.framewo rk.bca	Unlikely	Potential False Positive (Blue Cedar Networks): Probably th
			scan is confusing the unique_freed with a release of the
			pointer and marking this as a vulnerability, but what the co
			is really doing is: free the pointer after the first (and only)
			usage. Which is the expected safe way to work in this case
			Approve Mitigation (Blue Cedar Networks):After reviewing
			the source, this does in fact appear to be an error with the
			scanner, not the code.
129	MAPNextLink.framewo	Unlikely	Potential False Positive (Blue Cedar Networks): Probably th
	rk.bca		scan is confusing the unique_freed with a release of the
			pointer and marking this as a vulnerability, but what the co
			is really doing is: free the pointer after the first (and only)
			usage. Which is the expected safe way to work in this case
			Approve Mitigation (Blue Cedar Networks):After reviewing
			the source, this does in fact appear to be an error with the
			scanner, not the code.
141	MAPNextLink.framewo	Unlikely	Potential False Positive (Blue Cedar Networks): Probably th
	rk.bca		scan is confusing the unique_freed with a release of the
			pointer and marking this as a vulnerability, but what the co
			is really doing is: free the pointer after the first (and only)

Flaw Id	Module	Exploitability	Mitigation Comment
			Approve Mitigation (Blue Cedar Networks):After reviewing the source, this does in fact appear to be an error with the scanner, not the code.
153	MAPNextLink.framewo rk.bca	Unlikely	Potential False Positive (Blue Cedar Networks):Probably the scan is confusing the unique_freed with a release of the pointer and marking this as a vulnerability, but what the code is really doing is: free the pointer after the first (and only) usage. Which is the expected safe way to work in this case. Approve Mitigation (Blue Cedar Networks):After reviewing the source, this does in fact appear to be an error with the scanner, not the code.
134	MAPNextLink.framewo rk.bca	Unlikely	Potential False Positive (Blue Cedar Networks):Probably the scan is confusing the unique_freed with a release of the pointer and marking this as a vulnerability, but what the code is really doing is: free the pointer after the first (and only) usage. Which is the expected safe way to work in this case. Approve Mitigation (Blue Cedar Networks):After reviewing the source, this does in fact appear to be an error with the scanner, not the code.
121	MAPNextLink.framewo rk.bca	Unlikely	Potential False Positive (Blue Cedar Networks):Probably the scan is confusing the unique_freed with a release of the pointer and marking this as a vulnerability, but what the code is really doing is: free the pointer after the first (and only) usage. Which is the expected safe way to work in this case. Approve Mitigation (Blue Cedar Networks):After reviewing the source, this does in fact appear to be an error with the scanner, not the code.
148	MAPNextLink.framewo rk.bca	Unlikely	Potential False Positive (Blue Cedar Networks):Probably the scan is confusing the unique_freed with a release of the pointer and marking this as a vulnerability, but what the code is really doing is: free the pointer after the first (and only) usage. Which is the expected safe way to work in this case. Approve Mitigation (Blue Cedar Networks):After reviewing the source, this does in fact appear to be an error with the scanner, not the code.
133	MAPNextLink.framewo rk.bca	Unlikely	Potential False Positive (Blue Cedar Networks):All possibilities of mitigations were done, but the scans still points to a flaw outside the scope of the function. All pointers created on this function scope were properly released (after free they now point to NULL).

Flaw Id	Module	Exploitability	Mitigation Comment
			Approve Mitigation (Blue Cedar Networks): After looking at
			the source it does appear as though these are false
			positives.
115	MAPNextLink.framewo	Unlikely	Potential False Positive (Blue Cedar Networks):After some
	rk.bca		different implementations and scans, was found that the flaw
			is triggered by the usage of the free() method (no matter if
			we set, or not, to NULL the pointer after calling the method)
			in two variables that must be freed, as is recommended by Apple
			https://developer.apple.com/documentation/objectivec/14184
			90-class_copymethodlist?language=objc.
			Approve Mitigation (Blue Cedar Networks):After reviewing
			the source there is no use after free that I can find
142	MAPNextLink.framewo	Unlikely	Potential False Positive (Blue Cedar Networks):After some
	rk.bca		different implementations and scans, was found that the flaw
			is triggered by the usage of the free() method (no matter if
			we set, or not, to NULL the pointer after calling the method)
			in two variables that must be freed, as is recommended by
			Apple
			https://developer.apple.com/documentation/objectivec/14184
			90-class_copymethodlist?language=objc.
			Approve Mitigation (Blue Cedar Networks):After reviewing
			the source there is no use after free that I can find
119	MAPNextLink.framewo rk.bca	Unlikely	Potential False Positive (Blue Cedar Networks):All
	TR.DCa		possibilities of mitigations were done, but the scans still
			points to a flaw outside the scope of the function. All pointers
			created on this function scope were properly released (after
			free they now point to NULL).
			Approve Mitigation (Blue Cedar Networks):After looking at
			the source it does appear as though these are false
			positives.